

Stop & Search Overview Q3 2021/22 1st October 2022 – 31st December 2022



Overview





1. Monthly Breakdown



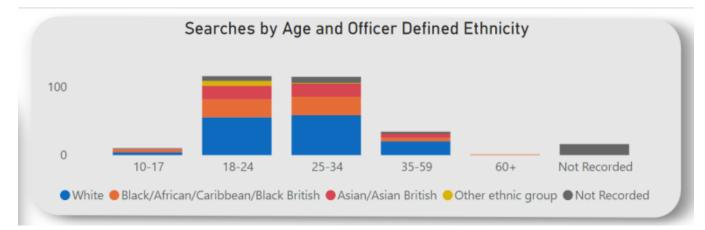
TY of LONDON

2. Reason for the Stop

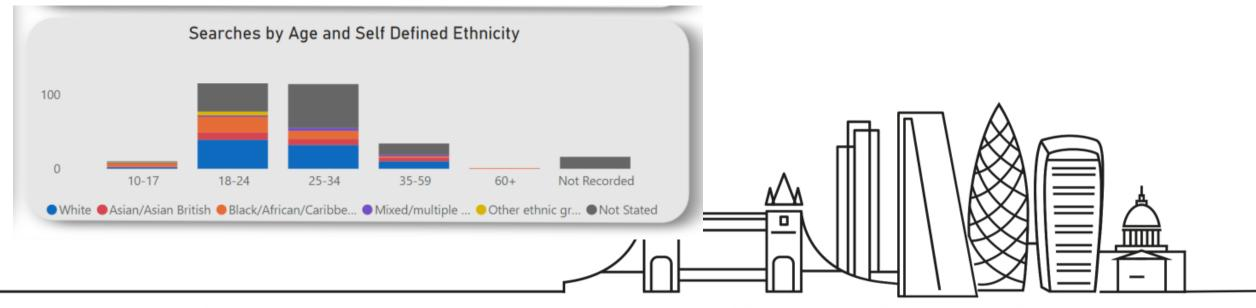




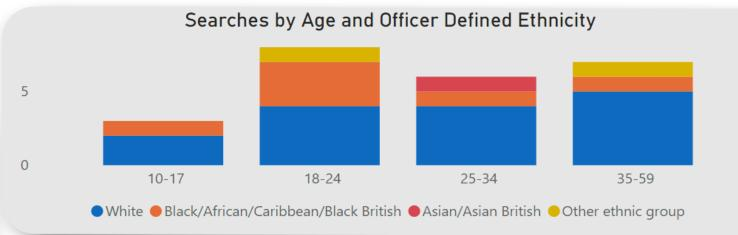
2. Reason for the Stop: Drugs Searches



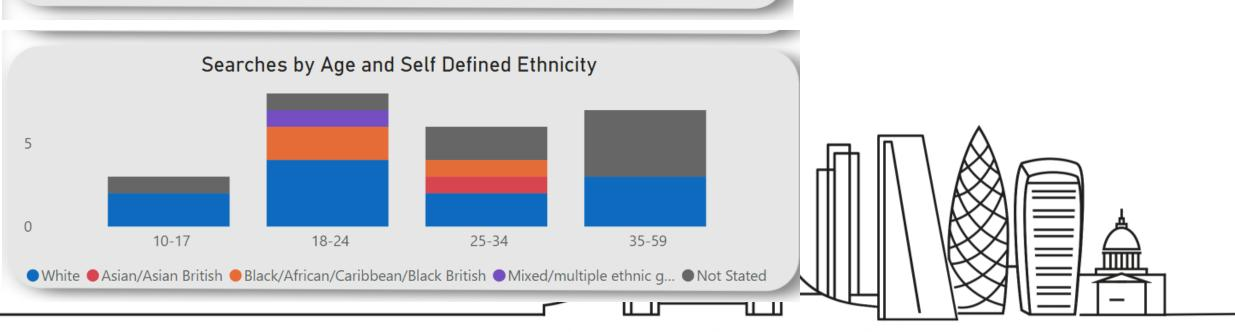




2. Reason for the Stop: Offensive Weapons and Firearms








3. Time and Location of Stop

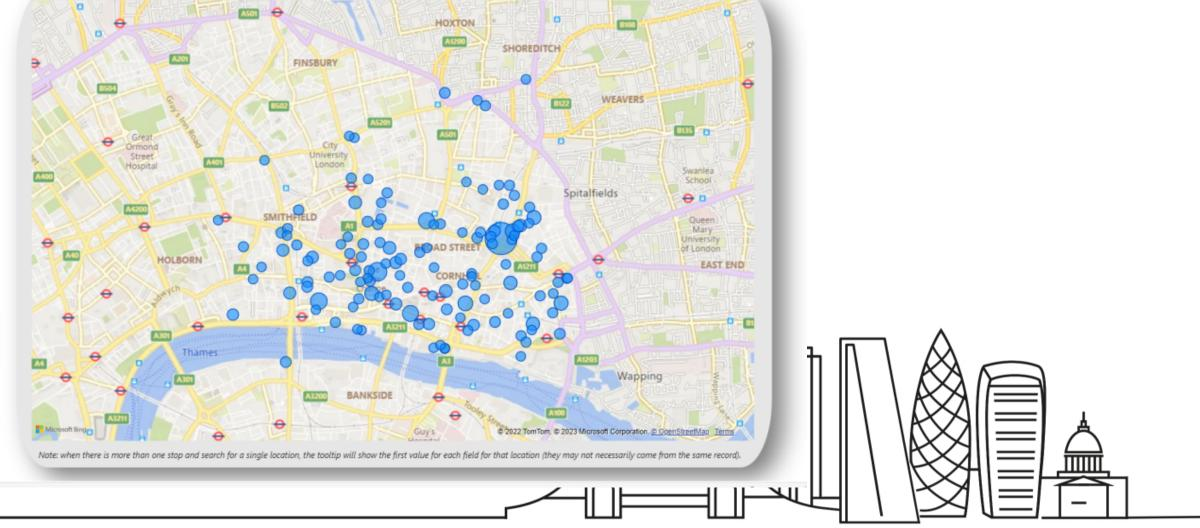


	Day	00:00- 00:59	01:00- 01:59	03:00- 03:59		06:00- 06:59	07:00- 07:59	08:00- 08:59	09:00- 09:59	10:00- 10:59	11:00- 11:59	13:00- 13:59	14:00- 14:59	15:00- 15:59	16:00- 16:59	17:00- 17:59	18:00- 18:59		21:00- 21:59	22:00- 22:59	23:00- 23:59
Heatmap - by Time of Stop	Monday																				
	Tuesday																				
	Wednesday																				
	Thursday																				
	Friday																				
	Saturday																				
	Sunday																				



3. Time and Location of Stop





4. Ethnicity





5. Disproportionality





6. Breakdown by Ethnicity: Black





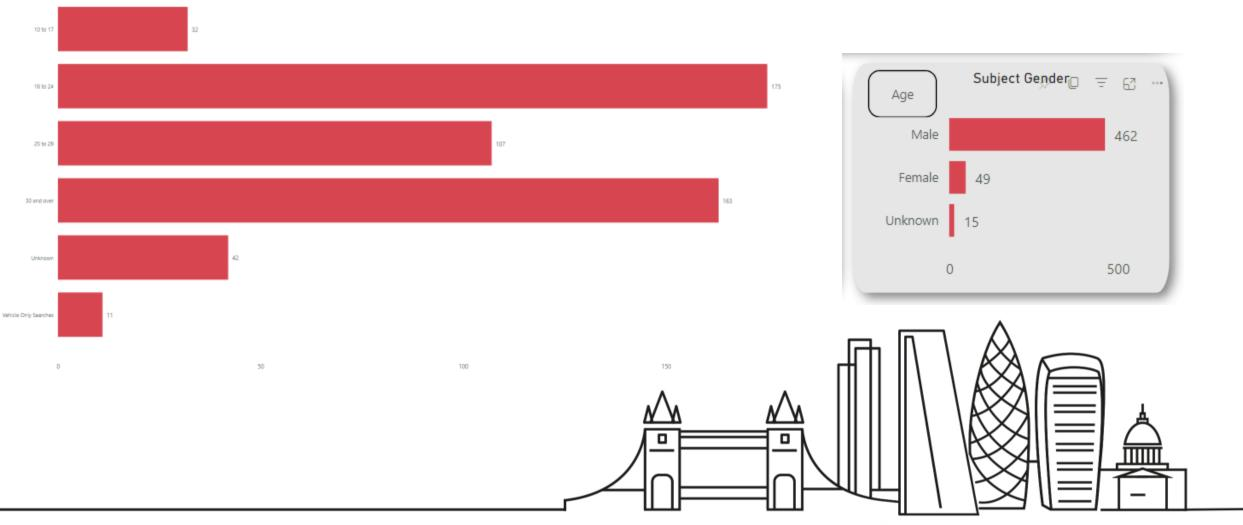
7. Breakdown by Ethnicity: Asian



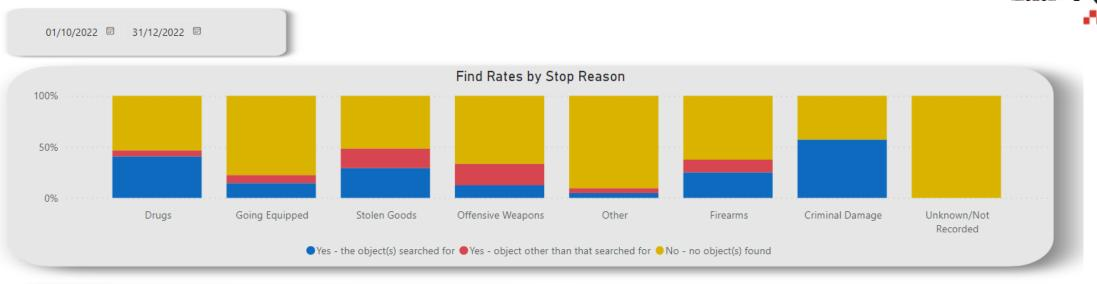


8. Age and Gender

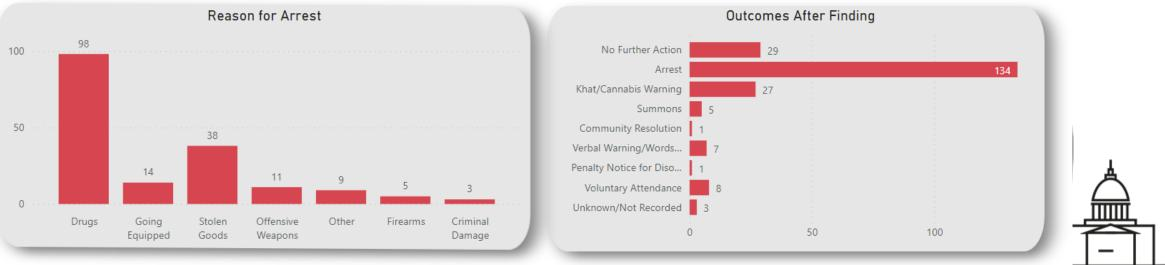




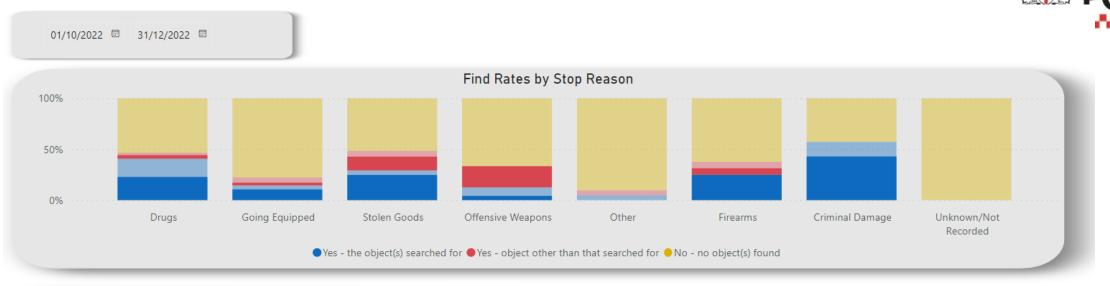
9. Outcomes: Find Rates

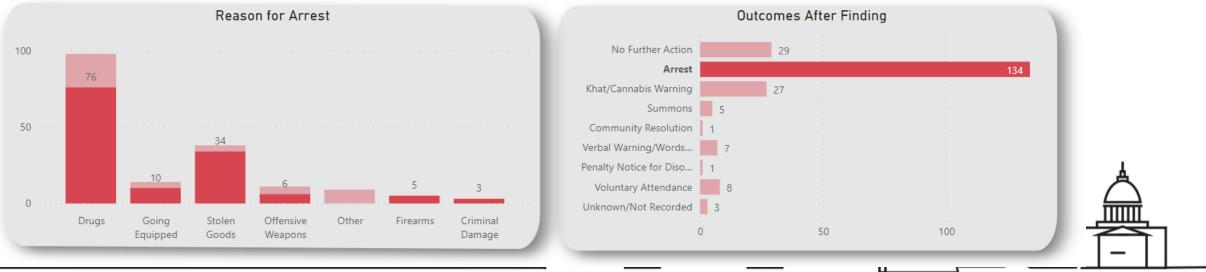


CITY of LONDON



9. Outcomes: Arrests





CITY of LONDON

9. Outcomes: Other





10. Outcomes: Age, Gender and Ethnicity Breakdown

Ethnicity

The arrest rate is highest amongst white individuals (29.66%) then black (11.79%). Drugs warnings were used more often with White individuals (33%) than Asian (2.7%) or black (18.). No further action rates were highest for White individuals (33.68%), then black (10%) and Asian (6%)

Age

Arrest rates were then highest amongst 18 to 24 year olds this quarter at just over a third (35%, 63), for individuals between 10 and 17 years old the arrest rate was 5% (9 out of 178 stops).

For individuals age 30 and over the arrest rate was 34% (61 out of 178 stops).

No further action rates were similar across both high volume age groups (33.7%% for 18-24 years and 20% for 25-29 years and 6% for 10-17 years).

Drugs warnings were most commonly issued to those between 18-24.

Find rates were highest for 18-24 year olds (33.27%, 175 of 526 stops). The find rates for 10-17 year olds is 18% (4 out of 22 stops), the one stop where something was found and the subject not arrested resulted in a drugs warning.

Gender

The arrest rate for females is 9.32% and for males 87%, the NFA rate for females is 10% and for males 89%. No women had a stop resulting in a community resolution or voluntary attendance this quarter. The find rate for both genders is quite similar 42% for females and 41% for males, those females not arrested after finding were issued with a verbal warning / words of advice or drugs warning.




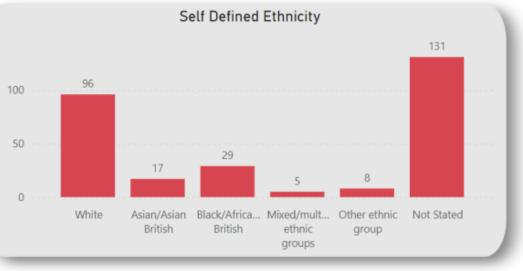


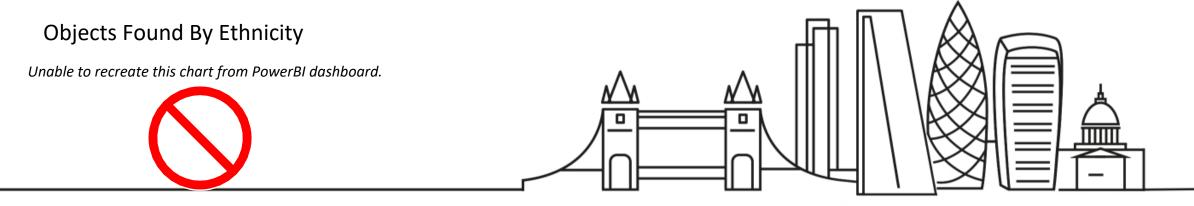
10. Outcomes: Ethnicity Breakdown



NFA by Ethnicity







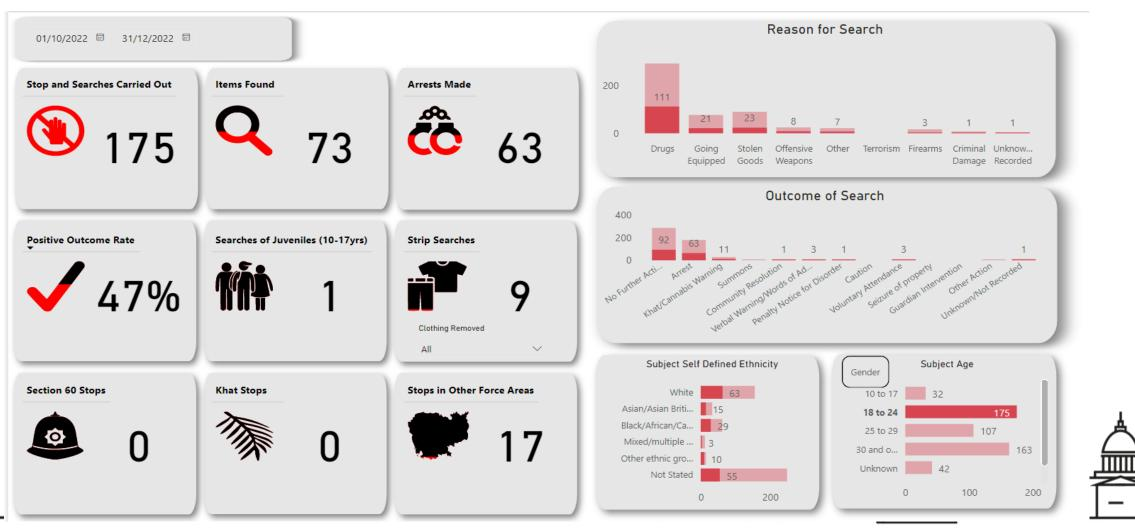
10. Outcomes: Age Breakdown Subject Age 10 to 17





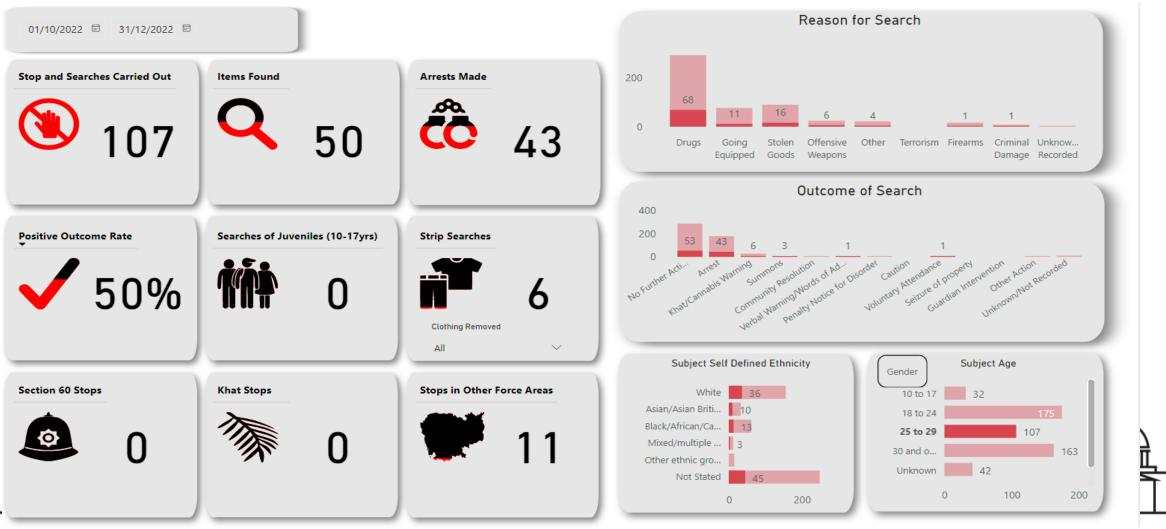
10. Outcomes: Age Breakdown Subject Age: 18 to 24





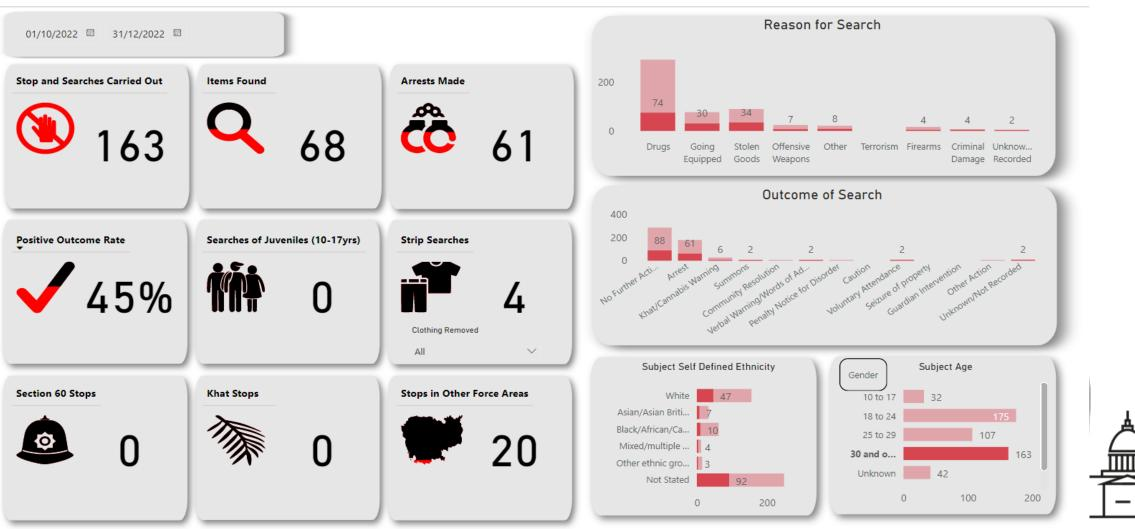
10. Outcomes: Age Breakdown Subject Age: 25 to 29





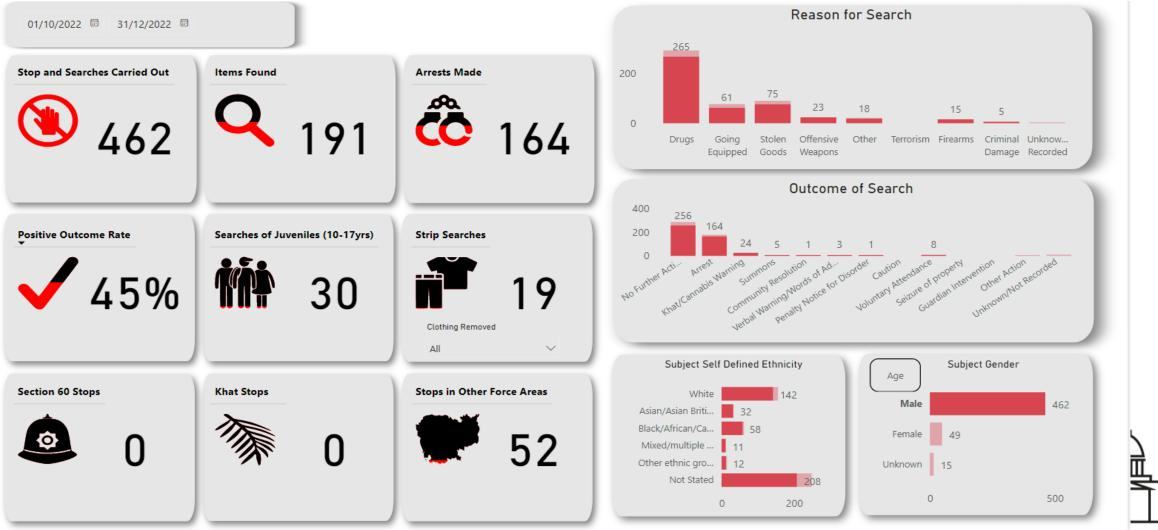
10. Outcomes: Age Breakdown Subject Age: 30 and over





10. Outcomes: Gender Breakdown Gender: Male





10. Outcomes: Gender Breakdown Gender: Female





10. Outcomes: Gender Breakdown Gender: Unknown



